

PRODUCT SHEET

STEDGE SHELF (80 CM)

DESIGNED BY LEONARD ALDENHOFF

STEDGE IS ALL ABOUT LIGHTNESS, PURISM AND A CLEAR STRUCTURE. THE SUBTLE DESIGN IS AN OPTICAL ILLUSION AS THE SOLID SHELVES SEEM TO HANG BY A THREAD. ITS THIN CONSTRUCTION CREATES A MOMENT OF WONDER AS TO HOW IT IS POSSIBLE TO HANG THE SHELVES ON THE WALL BUT THE MINIMUM USAGE OF NEEDED PARTS IS USED TO GENERATE A STABLE AND FUNCTIONAL SHELF.

YEAR OF DESIGN 2015

CATEGORY STORAGE AND SHELVING

MATERIALS SOLID OAK SHELF AND BLACK PAINTED METAL WIRE

ASSEMBLY INSTRUCTIONS MANUAL INCLUDED

MOUNTING TEMPLATE INCLUDED

WIRE LONG AND SHORT INCLUDED

WEIGHT ON SHELF MAX 10 KG

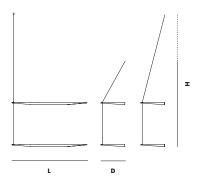
FITTING BOLTS

PACKAGING DIMENSIONS L 845 x D 265 x H 70 mm L 33.3 x D 10.4 x H 2.8 "

MAINTENANCE FOR DAILY CARE, WIPE OFF WITH A CLEAN, MOIST CLOTH FOLLOWED BY A SOFT DRY CLOTH







DIMENSIONS L 800 x D 220 x H 1200 mm (long wire) L 31.4 x D 8.6 x H 47.2 " L 800 x D 220 x H 770 mm (short wire) L 31.4 x D 8.6 x H 30.3 "

SHELF 20 mm (at its thickest), 4 mm (at its thinest)

SPACE BETWEEN SHELVES 400mm / 15.7"

ITEM NO / COLOUR140012WHITE PIGMENTED OAK140013SMOKED OAK140014BLACK PAINTED OAK

WOUD

STEDGE SHELF (60 CM)

DESIGNED BY LEONARD ALDENHOFF

STEDGE IS ALL ABOUT LIGHTNESS, PURISM AND A CLEAR STRUCTURE. THE SUBTLE DESIGN IS AN OPTICAL ILLUSION AS THE SOLID SHELVES SEEM TO HANG BY A THREAD. ITS THIN CONSTRUCTION CREATES A MOMENT OF WONDER AS TO HOW IT IS POSSIBLE TO HANG THE SHELVES ON THE WALL BUT THE MINIMUM USAGE OF NEEDED PARTS IS USED TO GENERATE A STABLE AND FUNCTIONAL SHELF.

YEAR OF DESIGN 2015

CATEGORY STORAGE AND SHELVING

MATERIALS SOLID OAK SHELF AND BLACK PAINTED METAL WIRE

ASSEMBLY INSTRUCTIONS MANUAL INCLUDED

MOUNTING TEMPLATE INCLUDED

WIRE LONG AND SHORT INCLUDED

WEIGHT ON SHELF MAX 10 KG

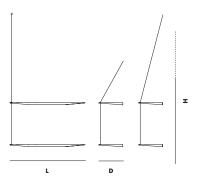
FITTING BOLTS

PACKAGING DIMENSIONS L 845 x D 262 x H 70 mm L 33.3 x D 10.3 x H 2.8 "

MAINTENANCE FOR DAILY CARE, WIPE OFF WITH A CLEAN, MOIST CLOTH FOLLOWED BY A SOFT DRY CLOTH







DIMENSIONS L 600 x D 220 x H 1200 mm (long wire) L 23.6 x D 8.6 x H 47.2 " L 600 x D 220 x H 770 mm (short wire) L 23.6 x D 8.6 x H 30.3 "

SHELF 20 mm (at its thickest), 4 mm (at its thinest)

SPACE BETWEEN SHELVES 400mm / 15.7"

ITEM NO / COLOUR140016WHITE PIGMENTED OAK140017SMOKED OAK140018BLACK PAINTED OAK

WOUD

STEDGE ADD-ON SHELF (80 / 60 CM)

DESIGNED BY LEONARD ALDENHOFF

STEDGE IS ALL ABOUT LIGHTNESS, PURISM AND A CLEAR STRUCTURE. THE SUBTLE DESIGN IS AN OPTICAL ILLUSION AS THE SOLID SHELVES SEEM TO HANG BY A THREAD. ITS THIN CONSTRUCTION CREATES A MOMENT OF WONDER AS TO HOW IT IS POSSIBLE TO HANG THE SHELVES ON THE WALL BUT THE MINIMUM USAGE OF NEEDED PARTS IS USED TO GENERATE A STABLE AND FUNCTIONAL SHELF.

YEAR OF DESIGN 2015

CATEGORY STORAGE AND SHELVING

MATERIALS SOLID OAK SHELF AND BLACK PAINTED METAL WIRE

ASSEMBLY INSTRUCTIONS MANUAL INCLUDED

MOUNTING TEMPLATE INCLUDED


NUMBER OF POSSIBLE ADD-ONS UNLIMITED

WEIGHT ON SHELF MAX 10 kg

FITTING BOLTS

PACKAGING DIMENSIONS L 65 x D 260 x H 70 mm L 33.3 x D 10.2 x H 2.6 "

MAINTENANCE FOR DAILY CARE, WIPE OFF WITH A CLEAN, MOIST CLOTH FOLLOWED BY A SOFT DRY CLOTH



DIMENSIONS L 800 x D 220 MM (80 cm) L 31.4 x D 8.6 " L 600 x D 220 MM (60 cm) L 23.6 x D 8.6 "

SHELF 20 mm (at its thickest), 4 mm (at its thinest)

SPACE BETWEEN SHELVES 400mm / 15.7"

 ITEM NO / COLOUR

 140020
 WHITE PIGMENTED OAK (80 cm)

 140023
 SMOKED OAK (80 cm)

 140024
 BLACK PAINTED OAK (80 cm)

 140025
 WHITE PAINTED OAK (80 cm)

 140026
 WHITE PIGMENTED OAK (60 cm)

 140027
 SMOKED OAK (60 cm)

 140028
 BLACK PAINTED OAK (60 cm)

WOUD